

a course

# Make your marketing work harder

The ultimate marketing guide for tough times

## **Table of Contents**

## **OUR TOP CAMPAIGN SUGGESTIONS**

Target customers	1
SMS Campaign	2
Get creative with your incentives	3
Showcase daily offers	3
Got seats to fill?	4
Lapsed customers can be a goldmine	5
Get feedback and reviews	6
Tell your story	6
Create FOMO or a sense of urgency	7

## MORE TIPS THAT GET RESULTS

Timing is everything	8
Maximise reach for your campaigns	8
Make the effort to grow your database	8
Automate to save time and effort	8
Segment your Audience	8



## Let's face it, at some point every business goes through tough times.

Whether it's due to their own situation or the economy, when times get tough every pound spent needs to work a little harder for your business.

A critical point is that we don't stop marketing to our customers. Research shows that if we stop marketing during a downturn we lose market share and it's considerably harder and more costly to reclaim.

To help you get more from every marketing pound, the **Impact Data** team has put together this guide to help make your marketing work harder and help drive more visits, more often.

## This guide will help you with:

- Our top-performing campaign suggestions
- Ideas about using well-timed incentives
- Successful strategies from other hospitality businesses

## 1. Target customers

#### Target customers who have not visited on your quiet day and entice them with a deal to change their normal purchase day.

Online Ordering and Reservation Partner data is analysed by TalkBox to find opportunities that moves demand to lower peak periods. By identifying customers who only visit on your peak days, you can email or SMS them with an early week/quiet day offer.

> Connecting TalkBox to your online ordering or reservation partner you will gain insights into the days of the week that your customers have visited.

#### • • • CLIENT CAMPAIGN

### **The Fryery**

The Fryery's goal was to increase sales on a Tuesday, traditionally their quietest day.

After sending out a **10%** offer every week on a Tuesday for five consecutive weeks their sales increased by **111 orders** and generated an additional **£1,153.93 in revenue.** 

The campaign has been so successful that it's now part of their regular communications strategy.

## Exclusive ONLINE offer ends today!

TheFryery

Send

Order Online here https://bit.ly/3iVb1SM to receive 10% off with offer code: TUESDAYSMS

<OptOut: https://tk.ht/mqbaw/[recipi ent\_key]>

Text Message



## 2. SMS Campaigns

Send

return

**FishnChips** 

QWERTYUIOP

ASDFGHJKL

space

B N M

X C V

Don't fancy cooking tonight? Why not order

<OptOut:

nt\_key]>

Text Message

Ζ

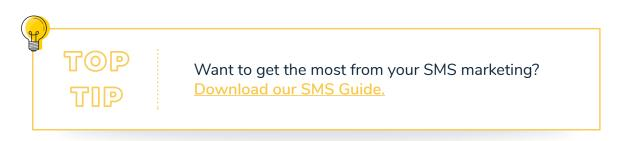
123 😄

our award-winning fish & chips! Order at https://tk.ht/test/link

https://tk.ht/ezg8e/[recipie

## A simple reminder of how tasty your food is can sometimes be enough to get them back

SMS is a powerful marketing tool to grab attention. Customers on average check their phones over **<u>58 times a day</u>**. So your message will get delivered.





## **The Chesterford Group**

The Chesterford Group generated **£4,939** of additional revenue using SMS to re-engage with customers who had not ordered in over five weeks.

This campaign was purposely sent without an offer and on a quiet Tuesday evening, proving some customers only need to be reminded about a business to make a purchase. The short succinct message reminded customers about their 'award-winning fish and chips' and included a link to order. า(0)ไอ

าไไโอ

## 3. Get creative with your incentives

#### Get creative about what people love about your business.

Could you offer a free take-home jar of your famous pasta sauce? Do you have a sports bar where you can reserve the best seats in front of the big screen for major events? What about access to a video masterclass with your chef, or better yet get your suppliers to help you with a great offer? Many food and beverage suppliers can help with products or cash backs if you will promote their products. So work with them on creating something to grab the attention of your customers.

Use TalkBox vouchers to measure the success of different offers. Learn about <u>TalkBox vouchers in our</u> <u>Support Centre</u>

## 4. Showcase your daily offers

#### For daily offers, let your customers know about them

If you have lunchtime, dinner or day of week deals ongoing, communicate this with your customers. Specials on your menu make for enticing content to generate a visit. Sometimes reminding customers that they can afford to treat themselves is all it takes to get a visit.

> TalkBox sections saves time and effort when creating content like your Day of Week specials. Want to learn more about using TalkBox sections? <u>Click here</u>

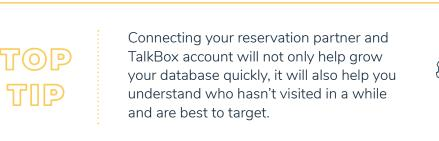
•		•	
[First name] have you checked out our			
Lunchtime deals? Save money and treat yourself today!			
To view our lunchtime deals and to order click here - https://tk.ht/test/link			
<optout: https://tk.ht/inysd/[recipie nt_key]&gt;</optout: 			

Here is a suggested SMS message.

## 5. Got seats to fill?

#### Create a message that's ready to go to create last-minute bookings.

Target customers at the time when they're thinking about tonight's dinner and make it easy to take action by including a link to your reservation partner in the message.



We regularly send batches of SMS to promote the bistro and when we do, that night the bistro is completely filled.

> - SCOTT, CLUB MANAGER THE YARRAVILLE CLUB

## 6. Lapsed customers can be a goldmine

Win back your lost customers by sending a generous offer. You could send a series of offers over a few weeks to get them back in the habit of visiting.

P	TOP TIP
	Using TalkBox's filter feature, you can identify contacts who haven't visited in a while and send them a message to get them back. Use our powerful automated communications to set this up as a 'hands free marketing campaign to help build more visits, more often for your business.
	MY CONTACTS     You can view, edit, export and add individual contacts on this page. Use the Upload page to add bulk contacts.
	30   31   1   2   3   4   5     6   7   8   9   10   11   12     13   14   15   16   17   18   19   Create new Contact

### **Petrou Brothers Campaign**

Petrou Brothers discovered 223 customers with an email address hadn't visited their venue in more than a year and in addition another 113 customers with an email address hadn't visited their venue within six months. Totalling 336 customers with email addresses.

224 contacts opened both emails and Petrou Brothers received 26 orders from customers who haven't visited for six months to a year, and made an extra **£430 revenue.** 



## 7. Get feedback and reviews

Asking for feedback has many benefits in helping you understand customer sentiment and with TalkBox it can be added to any mail.

Add a link to your Facebook or Google My Business Page in your Promoter Response to get more customer reviews and build your SEO. Need help, check out our <u>support centre</u>.

## 8. Tell your story

าไเปอ

פווואנ

Customers joined your database for a reason and sometimes we assume they know more about your business than they do.

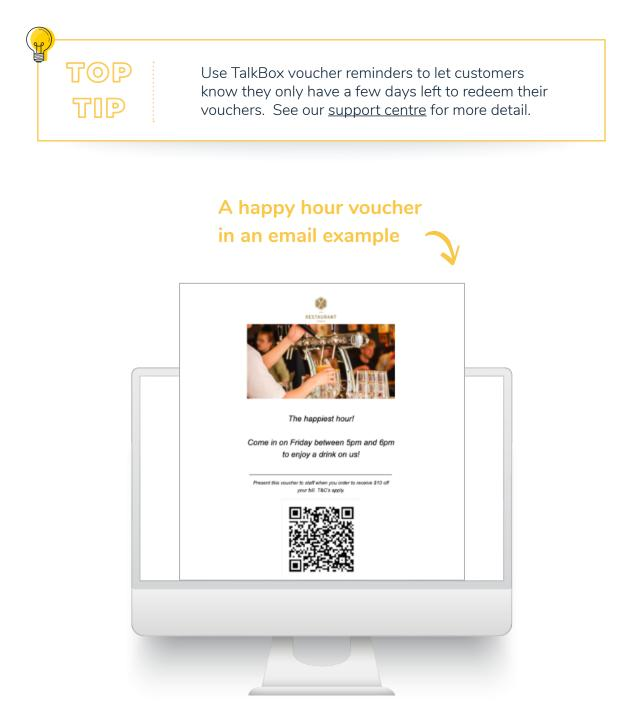
TOPSend customers on a welcome journey that shares your<br/>story, talks about your menu and staff to really connect<br/>new customers to your business.

A good welcome email example



## 9. Create FOMO (fear of missing out)

Creating campaigns with a limited time to redeem or action creates a sense of urgency. With TalkBox vouchers you can use our 'happy hour' settings to create short term offers.



## 1. Timing is everything

Sending an SMS close to the time someone is likely to be thinking about your business makes sense. For example, if you are a family pizza business, sending a message at 9am Monday morning won't have a great impact. But sending that SMS while someone is sitting in traffic could just do the trick to get a visit.

## 2. Maximise reach for your campaigns (use email & SMS)

The reality is that you may not have email addresses or mobile numbers for every customer so to ensure you reach the greatest number of contacts, select both email and SMS when you are creating your campaigns. Need help, check out our helpful <u>training videos</u>.

### 3. Make the effort to grow your database

Growing your database is an 'always-on' activity, so make sure you and your staff can articulate quickly why a customer should join your database. Also, work with your reservation, ordering and EPOS partners to understand how they can help grow your database.

### 4. Automate to save time and effort

Marketing can be time-consuming so taking advantage of automating key campaigns like birthdays and win-back makes sense. This gives you more time while your business grows incrementally.

### 5. Segment your audience

Not all customers are created equal. It's important to recognise that in your communications. Your best customers deserve to be treated as VIPs. The easiest way to manage this is to create filters that segment your audience into **High Visit Frequency + High Spend Range** and use these powerful tools to talk to your top customers.

Visit frequency is high Image:					
AND • Spend range • is • high • 🕒 🖨	✓ Visit frequency	▼ is	✓ high	- 🔂 🖨	
		-	- biob	- • •	
	Spend lange		- Ingh		

## Get started today and market better with TalkBox:

hello@impactdata.com.au



Login to HeadOffice



#### AUS

Level 1, 428 Little Bourke Street, Melbourne 3000 Phone: **03 9827 7790** Email: hello@impactdata.com.au www.impactdata.com.au UK

Regus Blythe Valley Park, Central Boulevard, Solihull B90 8AG Phone: **0121 647 7113** Email: **hello@impactdata.co.uk** www.impactdata.co.uk